

Solenoid operated spool valve with additional hand lever actuation

Flange construction

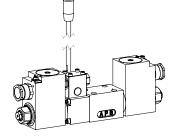
- ◆ 4/3-way with spring centred mid position
- $\Omega_{\text{max}} = 80 \text{ l/min}$ $p_{\text{max}} = 350 \text{ bar}$

NG6

ISO 4401-03

- (Ex II 2 G Ex db IIC
- (Ex I M2 Ex db I Mb

Class I Division 1 Class I Zone 1



DESCRIPTION

Spool valve according to data sheet 1.3-34 with additional hand lever actuation.

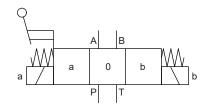
Note!

The standard valve cannot be retrofitted.



SYMBOL

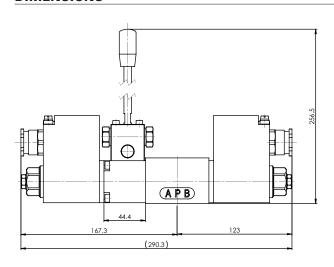
Overview spool types see data sheet 1.3-34



TYPE CODE

	WD Y F A06 - Z568 # 2
Spool valve, direct operated	
Ex-protection execution Ex d	
Flange construction	
International standard interface ISO NG6	
Other type designation according to type code data sheet 1.3-34	
Hand lever	
Design index (subject to change)	
1.3-37	

DIMENSIONS



GENERAL SPECIFICATIONS

WDYFA06 +1,0 kg Weight

Note!

Further specifications, see data sheet 1.3-34

SURFACE TREATMENT

◆ The flange, the housing and the lever are zinc-nickel coated

Wandfluh AG Postfach CH-3714 Frutigen Tel. +41 33 672 72 72 Fax +41 33 672 72 12 sales@wandfluh.com