

Solenoid SIS45DV-...-M40 to VDE 0580 Plug plate to ISO 4400/DIN 43650 Protection class IP65

DESCRIPTION

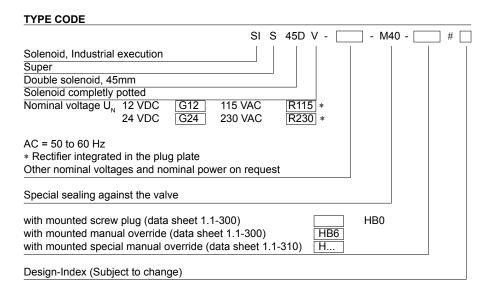
The SIS45DV-M40 is a switching solenoid. Its design corresponds to VDE standard 0580. The steel housing has a zinc coated finish as standard. Static pressure tightness is 350 bars. All o-rings are Viton. The solenoids are fixed to the valve with eight screws. The solenoid will be supplied with a plug screw as standard, or depending on the intended use, with integrated manual override. The connector plate corresponds to ISO 4400 and DIN 43650.

FUNCTION

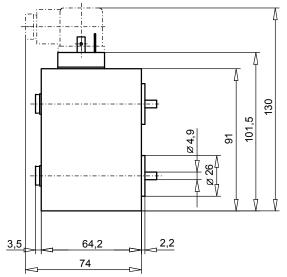
When the solenoid is energised with the specified nominal voltage, the armature moves from the starting position of its stroke (s=5,5 mm) to the end position (s=0 mm). The switching time is essentially dependent on the application. The power-stroke characteristics are designed to suit the requirements of hydraulic valves. AC versions include an electronic rectifier integrated into the connector plate. In this way maximum performance is assured.

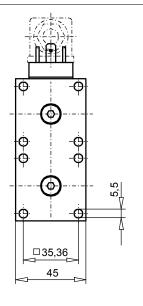
APPLICATION

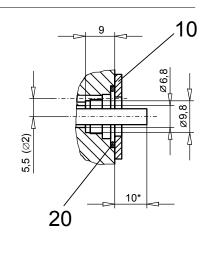
Essential for hydraulic poppet valves. Because of the risk of overheating, the solenoid must never be used separately. The lenght of the fixing screws depends on the base material of the body. An o-ring is used for the valve seal. Information on screws and o-rings will be found in the data sheets relating to the valves concerned. Before changing the plug screw or the screw with integrated manual override, care must be taken to ensure that the solenoid is not under pressure. Risk of injury! The maximum operating pressure is determinded by the valve actually used.



DIMENSIONS







^{*} Solenoid energised (s= 0 mm)



CHA	DΛ	CTI	EDI	ICT	2
СПА	KA	G I I			Lo

350 bar (seal diameter of valve Static pressure tightness

max. 25 mm)

With seal diameter of valve = 26 mm: Static pressure tightness = 315 bar

Coil winding insulation class Connection/Power supply

Over device plug connection to ISO 4400/DIN 43650, (2P+E),

other connections on request. IP65

Protection class EN 60529 Relative duty factor Reference temperature

100% 50°C

Seal Fluid

Viton, other on request Mineral oil, other fluid on request

Switching cycles 15000/h

Mounting screws 8xM5 (Quality 8.8) Housing Zinc coated steel housing,

other surface treatments on request.

		DC	AC
Totale stroke	(mm)	5,5	5,5
Working stroke	(mm)	2,5	2,5
Nominal power	(W)	60	
	(VA)		70
Armature weight	(kg)	0,044	0,044
Solenoid weight	(kg)	1,650	1,650
Voltage range	(VDC)	10-250	
	(VAC)		80-250 *

* For AC voltages below 80 VAC DC solenoids

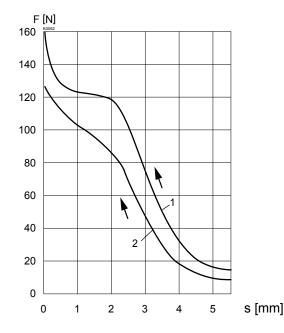
plus rectifier plugs are available.

to	24 VAC
to	36 VAC
to	42 VAC
to	48 VAC
	to to

	12VDC	24VDC	115VAC	230VAC
Nominal resistance (Ω)	5	21,8	445	1'400
Number of windings (-)	770	1'560	7'000	13'000
Inductivity (mH)	10	41		

PERFORMANCES

F = f(s)Force-stroke characteristics (Valid for single coil)



1: U = 100 % U_N 2: U = 90 % U_N

Reference temperature = 20 °C (30W) Reference temperature = 50 °C

Solenoid in operating temperature (19W)

The values refer to $U_N = 24 \text{ VDC}$.

With other nominal voltages deviations can occur.

For curve 2 the solenoids has been mounted on a body 46x92x64.

ACCESSOIRES

Plug HB0 * Article No. 239.2033

Plug with integrated manual override HB6

* Article No. 253.8001

acc. data sheet 1.1-300

Special manual override see data sheet

1.1-310

Plug grey Plug black Article No. 219.2001 Article No. 219.2002

Rectifier plug grey Rectifier plug black Article No. 219.2105 Article No. 219.2106

PARTS LIST

Position	Article	Description
10	212.0506	Washer
20	160.6456	O-ring ID 15,60 x 1,78

Technical explanation see data sheet 1.1-400

Wandfluh AG Postfach CH-3714 Frutigen

Tel. +41 33 672 72 72 Fax +41 33 672 72 12

E-mail:

sales@wandfluh.com Internet: www.wandfluh.com

Illustrations not obligatory Data subject to change

Data sheet no. 1.1-127E 2/2 Edition 06 20